

4.11

Sandwich flow control valve

Type Z2FRM6

Flow control valve

Type 2FRM6K

Size 6 Up to 315 bar Up to 32 L/min

Contents

02
03
03
04
04
05-07



Features

- Sandwich plate valve
- Porting pattern to DIN 24 340 Form A, without locating pin hole (standard)
- Porting pattern to ISO 4401 and CETOP–RP 121 H
- With 1 or 2 flow control cartridges
- Adjustment element with internal hexagon

Function and configuration

The valve type Z2FRM is a 2-way flow control valve of sandwich plate design and type 2FRM6K is a 2-way flow control cartridge valve. The former is used for maintaining a constant flow and is independent of the pressure and temperature.

The valve basically consists of a housing (1) and one or two flow control cartridges type 2FRM6K (9). The throttling of the flow from port A2/B2(A) to portA1/B1(B) occurs at the throttle area (3). The throttle bolt (4) is driven by the adjustment element (2). To maintain a constant flow in port A1/B1(B) which is independent of pressure, a pressure compensator (5) is fitted downstream of the throttle area (3).

The pressure compensator (5) is pressed against the plug (8) , via a compression spring (7). When there is no oil flow, pressure compensator (5) keeps in open position. If there is flow through the valve then the pressure in port A2/B2(A) acts on the pressure compensator (5). Then the pressure compensator (5) moves until the forces are balanced. If the pressure in port A2/B2(A) increases, then the pressure compensator (5) moves in the closing direction until the forces are balanced again. Due to the continuous compensation by the pressure compensator, a constant flow is achieved.

Free flow from port A1/B1(B) to port A2/B2 (A) is via check valve (6).

2 6 A1 B1 С Type Z2FRM 6 C... (meter-out flow control) B2 A2 3 5 2 q 6 Flow control valve Type 2FRM 6 K...

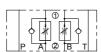
3 5

Symbols (1 =valve side 2 = sub-plate side)

Sandwich flow control valve Type Z2FRM6

Type Z2FRM 6 A... (meter-out flow control)

Type Z2FRM 6 C... (meter-out flow control)



ന

2

Flow control valve Type 2FRM6K...



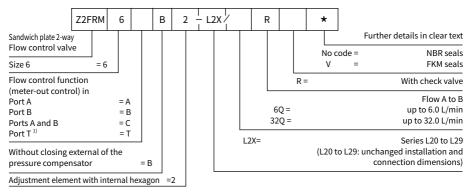
Note: Meter-in flow control refer to page 06/08.

Type Z2FRM 6 T...

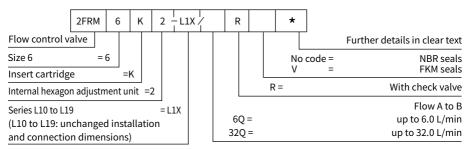
(port T flow control)

Ordering code

Sandwich flow control valve Type Z2FRM6



Flow control valve Type 2FRM6K



ന

0

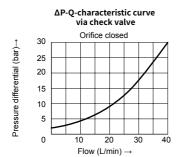
Technical data

		Sandwich flow control valve type Z2FRM 6	Flow control valve type 2FRM6K
Mounting type		Flat mounting interface	Install position:optional
Connection type		Indirect connection via a subplate or block porting pattern to DIN 24 340 form A, ISO 4401 and CETOP-RP 121 H	, ,
Weight	kg	1.3 (flow control function in ports A, B or T) 1.5 (flow control function in ports A and B)	0.2
Nominal pressure	bar	315	
Fluid		Mineral oil,Phosphoric acid ester	
Fluid temperature range	°C	-20 to +80	
Viscosity range	mm²/s	10 to 800	
Flow range	L/min	0.05~6; 0.25~32	
Degree of contamination		Maximum permissible degree of fluid conta Class 9. NAS 1638 or 20/18/15, ISO4406	amination:
Min.pressure drawdown	bar	18 (Flow control valve type 2FRM6K)	
Pressure stability to ΔP=315 bar	%	±3 (Qmax)	

Characteristic curves

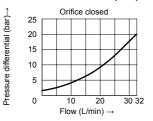
(Measured at ϑ_{oil} =40°C ±5°C , using HLP46)

Sandwich flow control valve Type Z2FRM6



• Flow control valve Type 2FRM6K

ΔP-Q-characteristic curve via check valve(B→A)



32Q 320 15 10 6Q 1 6Q 1 0.5 0.2 0 30 60 90 120 150 180 210 240 270 315 Inlet pressure (bar) →

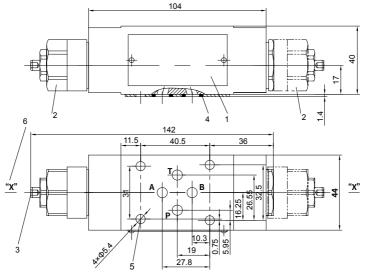
Flow Q in relation to the inlet pressure P

Unit dimensions:

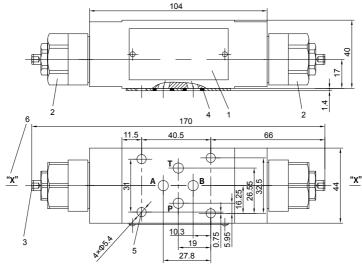
(Dimensions in mm)

Sandwich flow control valve Type Z2FRM6

Type Z2FRM6A... and Z2FRM 6 B...



Type Z2FRM 6 C...

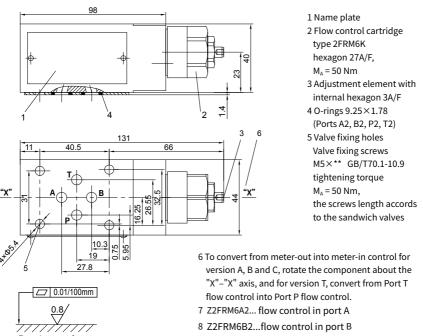


Unit dimensions:

Sandwich flow control valve Type Z2FRM6

(Dimensions in mm)





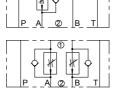
Requirement for mounting surface

Symbols of rotation the component about the "X"-"X" axis

(1 =valve side 2 =sub-plate side)

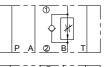
Type Z2FRM 6 A... (meter-in flow control)

Type Z2FRM 6 C... (meter-in flow control)



Type Z2FRM 6 B... (meter-in flow control)

Type Z2FRM 6 T... (meter-in flow control)

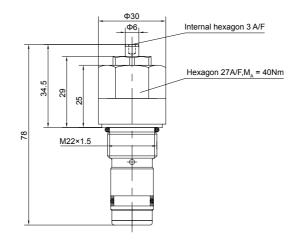




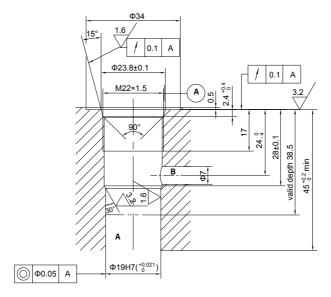
Unit dimensions:

(Dimensions in mm)

Flow control valve Type 2FRM6K



Insert hole DIN ISO 7789



China

America +86 400 101 8889 +01 630 995 3674

Germany +49 172 3683463





© This brochure can be reproduced, edited, reproduced or transmitted electronically without the authorization of Hengli Hydraulic Company. Due to the continuous development of the product, the information in this brochure is not specific to the specific conditions or applicability of the industry, thus, Hengli doe not take any representivity for any incomplete or the specific conditions or applicability for any incomplete or the specific specific to the specific to t Hengli does not take any responsibility for any incomplete or inaccurate description.